
# **CONCEALED** MAGNETIC LIGHT



Magnetic Track Channel Concealed

| 1 METER  | ₹800  |
|----------|-------|
| 2 METERS | ₹1600 |
| 3 METERS | ₹2400 |



Magnetic Track Channel Multiple Use

| 1 METER  | ₹1310 |
|----------|-------|
| 2 METERS | ₹2550 |
| 3 METERS | ₹3790 |



Magnetic Linear Adjustable Spot Light

| 6W    | 1040  |
|-------|-------|
|       |       |
| 12W   | ₹950  |
|       |       |
| 18\\/ | ₹1300 |



Magnetic Linear Diffused Light

| 12W   | ₹610 |
|-------|------|
| 24\\/ | ₹970 |
| Z+ VV | 1370 |



| Magnetic Linear |  |
|-----------------|--|
| Spot Light      |  |

| 6W   | ₹460  |
|------|-------|
| 12W  | ₹650  |
| 18W  | ₹830  |
| 24W/ | ₹1080 |



Magnetic Track Light

| 12W | ₹1240 |
|-----|-------|
|     |       |
| 24W | ₹1640 |



Magnetic Linear Diffused Corner L Shape Light

| 24W      | ₹1740 |
|----------|-------|
| <u> </u> | (1/40 |



MAGNETIC HANGING LIGHT-LONG

| 12W | ₹1390 |
|-----|-------|



MAGNETIC HANGING LIGHT-SMALL

12W ₹1220



CONCEALED DRIVER FOR MAGNETIC TRACK

| 48V 100W    | ₹1,199 |
|-------------|--------|
|             |        |
| 49\/ 200\\/ | ₹1 100 |



Track Joiner Vertical Corner 90 Degree Multi

90 Degree ₹620



Track to Track Module 90 Degree

90 Degree ₹299





Track to Track Module 180 Degree

180 Degree ₹299



Track to Track Module 90 Degree

90 Degree **₹620** 



Track to Track Module Horizontal 90 Degree

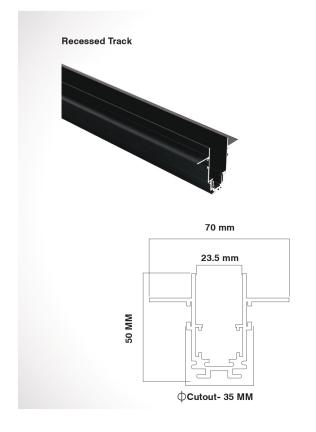
90 Degree ₹620

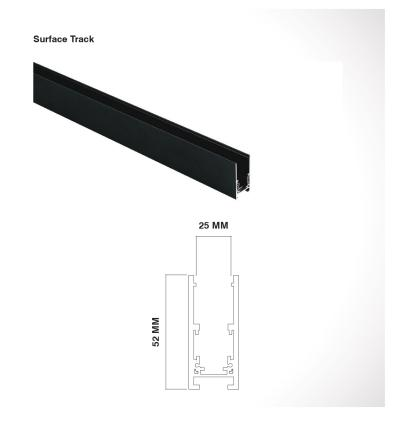


Track to Track Module Horizontal 90 Degree

90 Degree **₹620** 

# MAGNETIC TRACK PATTI





| Product Code                |        | Dimensio |        |        |
|-----------------------------|--------|----------|--------|--------|
|                             | Length | Width    | Height | Cutout |
| SL-MTP-296-Recessed - 1 mtr | 1000   | 70       | 50     | ф 35   |
| SL-MTP-296-Recessed - 2 mtr | 2000   | 70       | 50     | Ф 35   |
| SL-SMTP-297-Surface - 1 mtr | 1000   | 25       | 52     |        |
| SL-SMTP-297-Surface - 2 mtr | 2000   | 25       | 52     |        |




#### MAGNETIC MOVABLE LASER BLADE







# MAGNETIC LASER BLADE



| Product Code           | CRI     | ССТ   | Dimer  | nsion (i | n mm)  | Lumen   | Driver Opt | Sys      | tem Specs |
|------------------------|---------|-------|--------|----------|--------|---------|------------|----------|-----------|
| SL-MLB-291-6w-S-W.WHT  | 80 / 90 | 3000K | Length | Width    | Height | 660 lm  | 48V DC     | Housing  | Aluminium |
| SL-MLB-291-6w-S-N.WHT  |         | 4000K | 103    | 25       | 22     | 720 lm  |            | LED Make | Bridgelux |
| SL-MLB-291-6w-S-WHT    |         | 6500K |        |          |        | 750 lm  |            |          |           |
| Product Code           | CRI     | ССТ   | Dimer  | nsion (i | n mm)  | Lumen   | Driver Opt | Sys      | tem Specs |
| SL-MLB-291-12w-S-W.WHT | 80 / 90 | 3000K | Length | Width    | Height | 1320 lm | 48V DC     | Housing  | Aluminium |
| SL-MLB-291-12w-S-N.WHT |         | 4000K | 203    | 25       | 22     | 1440 lm |            | LED Make | Bridgelux |
| SL-MLB-291-12w-S-WHT   |         | 6500K |        |          |        | 1500 lm |            |          |           |




















#### MAGNETIC DIFFUSER LASER BLADE



| Product Code            | CRI     | CRI CCT |        | Dimension (in mm) |        | Lumen   | Driver Opt | System Specs |           |
|-------------------------|---------|---------|--------|-------------------|--------|---------|------------|--------------|-----------|
| SL-MDLB-292-8w-S-W.WHT  | 80 / 90 | 3000K   | Length | Width             | Height | 880 lm  | 48V DC     | Housing      | Aluminium |
| SL-MDLB-292-8w-S-N.WHT  |         | 4000K   | 300    | 25                | 22     | 960 lm  |            | LED Make     | Bridgelux |
| SL-MDLB-292-8w-S-WHT    |         | 6500K   |        |                   |        | 1000 lm |            |              |           |
| Product Code            | CRI     | ССТ     | Dimer  | nsion (i          | n mm)  | Lumen   | Driver Opt | System Specs |           |
| SL-MDLB-292-16w-S-W.WHT | 80 / 90 | 3000K   | Length | Width             | Height | 1760 lm | 48V DC     | Housing      | Aluminium |
| SL-MDLB-292-16w-S-N.WHT |         | 4000K   | 600    | 25                | 22     | 1920 lm |            | LED Make     | Bridgelux |
| SL-MDLB-292-16w-S-WHT   |         | 6500K   |        |                   |        | 2000 lm |            |              |           |
|                         |         |         |        |                   |        |         |            |              |           |










# MAGNETIC TRACK SPOT



| Product Code           | CRI     | ССТ   | Dimensio | on (in mm) | Lumen   | Driver Opt | System Specs |                  | Beam<br>Angle | Swive<br>Angle |
|------------------------|---------|-------|----------|------------|---------|------------|--------------|------------------|---------------|----------------|
| SL-MTL-290-8w-R-W.WHT  | 80 / 90 | 3000K | Length   | Diameter   | 880 lm  | 48V DC     | Housing      | Aluminium        | II            |                |
| SL-MTL-290-8w-R-N.WHT  |         | 4000K | 86       | 49         | 960 lm  |            | LED Make     | Cree / Bridgelux |               | 900            |
| SL-MTL-290-8w-R-WHT    |         | 6500K |          |            | 1000 lm |            |              |                  | 240 380       |                |
| Product Code           | CRI     | ССТ   | Dimensio | on (in mm) | Lumen   | Driver Opt | Sys          | tem Specs        |               |                |
| SL-MTL-293-6w-R-W.WHT  | 80 / 90 | 3000K | Length   | Diameter   | 660 lm  | 48V DC     | Housing      | Aluminium        | I I           | <u></u>        |
| SL-MTL-293-6w-R-N.WHT  |         | 4000K | 75       | 35         | 720 lm  |            | LED Make     | Cree / Bridgelux |               | 900            |
| SL-MTL-293-6w-R-WHT    |         | 6500K |          |            | 750 lm  |            |              |                  | 240 380       |                |
| Product Code           | CRI     | ССТ   | Dimensio | on (in mm) | Lumen   | Driver Opt | Sys          | tem Specs        |               |                |
| SL-MTL-293-10w-R-W.WHT | 80 / 90 | 3000K | Length   | Diameter   | 1100 lm | 48V DC     | Housing      | Aluminium        |               |                |
| SL-MTL-293-10w-R-N.WHT |         | 4000K | 100      | 45         | 1200 lm |            | LED Make     | Cree / Bridgelux |               | 900            |
| SL-MTL-293-10w-R-WHT   |         | 6500K |          |            | 1250 lm |            |              |                  | 240 380       |                |













# MAGNETIC TRACK SPOT



| Product Code           | CRI     | CCT   | Dimensio | nsion (in mm) L |         | Driver Opt | System Specs |                  | Beam<br>Angle | Swivel<br>Angle |
|------------------------|---------|-------|----------|-----------------|---------|------------|--------------|------------------|---------------|-----------------|
| SL-MTL-290-8w-R-W.WHT  | 80 / 90 | 3000K | Length   | Diameter        | 880 lm  | 48V DC     | Housing      | Aluminium        | _   1 1       |                 |
| SL-MTL-290-8w-R-N.WHT  |         | 4000K | 86       | 49              | 960 lm  |            | LED Make     | Cree / Bridgelux |               | 900             |
| SL-MTL-290-8w-R-WHT    |         | 6500K |          |                 | 1000 lm |            |              |                  | 240 380       |                 |
| Product Code           | CRI     | ССТ   | Dimensio | on (in mm)      | Lumen   | Driver Opt | Sys          | tem Specs        |               |                 |
| SL-MTL-293-6w-R-W.WHT  | 80 / 90 | 3000K | Length   | Diameter        | 660 lm  | 48V DC     | Housing      | Aluminium        | T T           |                 |
| SL-MTL-293-6w-R-N.WHT  |         | 4000K | 75       | 35              | 720 lm  |            | LED Make     | Cree / Bridgelux |               | 900             |
| SL-MTL-293-6w-R-WHT    |         | 6500K |          |                 | 750 lm  |            |              |                  | 240 380       |                 |
| Product Code           | CRI     | ССТ   | Dimensio | on (in mm)      | Lumen   | Driver Opt | Sys          | tem Specs        |               |                 |
| SL-MTL-293-10w-R-W.WHT | 80 / 90 | 3000K | Length   | Diameter        | 1100 lm | 48V DC     | Housing      | Aluminium        |               |                 |
| SL-MTL-293-10w-R-N.WHT |         | 4000K | 100      | 45              | 1200 lm |            | LED Make     | Cree / Bridgelux |               | 900             |
| SL-MTL-293-10w-R-WHT   |         | 6500K |          |                 | 1250 lm |            |              |                  | 240 380       |                 |













#### MAGNETIC TRACK ACCESSORIES

